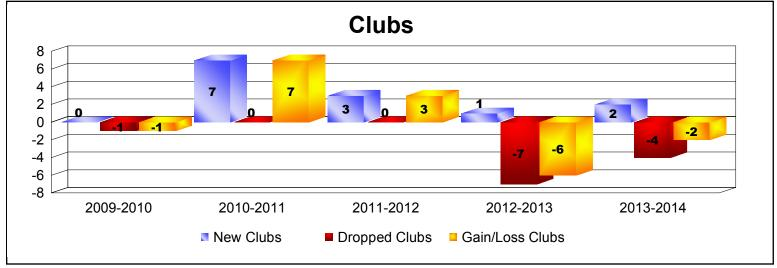
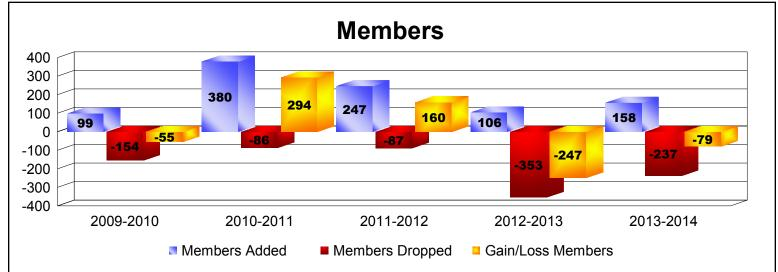
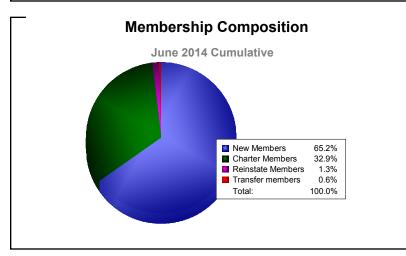
District M 2

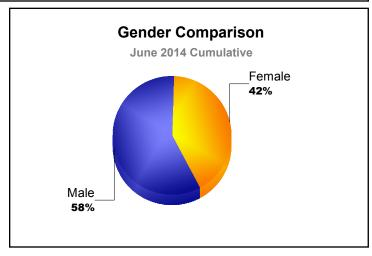
As of June 2014 Cumulative

Year	New Clubs	Dropped Clubs	Gain/ Loss Clubs	New Members	Charter Members	Reinstate Members	Transfer Members	Total Member Added	Total Members Dropped	Gain/ Loss Members
2009-2010	0	-1	-1	84	0	14	1	99	-154	-55
2010-2011	7	0	7	176	195	4	5	380	-86	294
2011-2012	3	0	3	165	75	6	1	247	-87	160
2012-2013	1	-7	-6	73	30	2	1	106	-353	-247
2013-2014	2	-4	-2	103	52	2	1	158	-237	-79
Average	3	-2	0	120	70	6	2	198	-183	15









MBR0065 Page 1 of 1 9/2/2014 12:32:39PM